Quick Start Guide Terminal Plus



Processing a Sale Transaction

1. From the home page, select**Sale**.



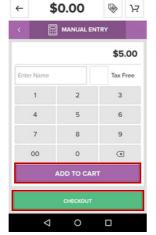
4. Insert, tap, or swipe the card. Press **Confirm**to approve the amount and continueor**Cancel** to return to the checkout screen.



5. Tap**Email**to enter an email address and send a digital receipt,**Print**to print a receipt, or **Complete Sale**to exit this screen.



2. Enter the**amount**. Select**Add to Cart**, then press **Checkout**.



48% 11:43

3. Tap the right **arrow**to choose a payment type.





⑦ ♥ ℝ ℝ β 57% 12:00

REFUND

Select Refund Method

ENTIRE SALE

SELECT ITEMS

ENTER AMOUNT

0

←

Ż

\odot

Terminal Plus

۲

0

Viewing Transaction History / Processing Refunds

1. From the home screen select **History**.

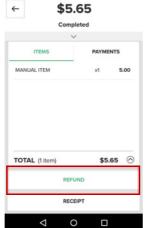
NOTE:The History page is in chronological order, starting with the most recent sale.



2. Select a Transactionto see more information.

COMP 09/2/22 11:58 AM test t. 09/18/22 4:06 PM Abdelatif E. 7~- 09/18/22 3:51 PM Abdelatif E. 2007 09/18/22 3:53 PM Abdelatif E. 1378	COMPLETED 7135502225877777 \$5.65 COMPLETED 708258222575813 \$5.65 COMPLETED 7082582225758109
test L 09/19/22 4:06 PM 09/19/22 4:06 PM 09/19/22 3:51 PM Abdetatf E. 7-a07 09/19/22 3:38 PM 09/19/22 3:38 PM	7135502225877777 \$5.65 COMPLETED 7082582225758113 \$5.65 COMPLETED 7082582225758109
09/18/22 4:06 PM Abdelatif E. 7 09/18/22 3:51 PM Abdelatif E. 7 - 2107 09/18/22 3:38 PM Abdelatif E.	\$5.65 COMPLETED 7082582225758113 \$5.65 COMPLETED 7082582225758109
Abdelatif E. / 09/18/22 3:51 PM Abdelatif E. / - 2007 09/18/22 3:38 PM Abdelatif E.	7082582225758113 \$5.65 COMPLETED 7082582225758109
7 09/18/22 3:51 PM Abdelatif E. 7 - 2107 09/18/22 3:38 PM Abdelatif E.	\$5.65 COMPLETED 7082582225758109
Abdelatif E. / - 2107 09/18/22 3:38 PM Abdelatif E.	7082582225758109
7 - 2107 09/18/22 3:38 PM Abdelatif E.	
Abdelatif E.	\$22.60
Abdelatif E.	COMPLETED
/.1378	7082582225758105
1.1010	\$5.65
09/18/22 3:37 PM	COMPLETED
Abdelatif E.	7082582225758100 \$90.40
09/18/22 3:28 PM	COMPLETED
Abdelatif E.	7082582225758094

 SelectRefundto process a refund.



🕕 💎 🖹 🕅 🗗 57% 12:00

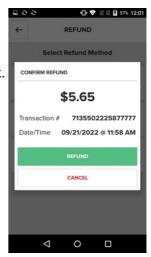
Universal PAYMENTS

5. Select**Refund**to process the refund or choose **Cancel**to go back.

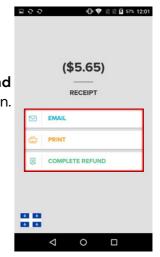
Select theRefund

method

4.



 SelectEmailto email a receipt, Printto print a receipt, or Complete Refund to exit this screen.



Terminal Plus

۲

0

0

QuickStart Guide

Close Batch

1. From the home screen, select **Management**.



2. From the**End of** Daytab, select Count.

⊑ Ə ¥	* 👻 🛙	🛿 46% 11:14 AM			
← MANAGEMENT					
ADJUST TIPS	END OF DAY	REPORTS			
REGISTER INFO	REGISTER INFORMATION				
FF	BATCH #10004	6			
\$19.51 REGISTER TOTAL + (\$8.55) = \$10.96 SHORT DEPOSIT TOTAL					
	\sim				
THINGS TO DO BEFORE YOU CLOSE					
	T TIPS R TO FINALIZE	GO TO			
COUNT DRAWER \$0.00 COUNTED		COUNT			
Z-REPO	RT	PRINT			
CLOSE REGISTER					
\triangleleft	0				

3. Enter the cash amount from the drawer and select **Save Counts**.



4. Select**Print**to print the Z-Report. Tap**Close Register**.

∎e∳	* 🐨 🛙	🛿 46% 11:14 AM			
· ← 1					
ADJUST TIPS	END OF DAY	REPORTS			
REGISTER INFO	REGISTER INFORMATION				
F	BATCH #10004	4			
\$19.51 REGISTER TOTA	+ (\$8.55) = 0	\$10.96 EPOSIT TOTAL			
-	~				
THINGS TO DO	THINGS TO DO BEFORE YOU CLOSE				
ADJUS 1 TENDE	T TIPS IR TO FINALIZE	GO TO			
	DRAWER	COUNT			
Z-REPO	ORT	PRINT			
	CLOSE REGISTER				
Þ	0				

5. Select**Yes**to close the current batch and return to the home screen.

∎e♥	* 🐨 1	🛿 🖸 46% 11:14 AM			
← 1	MANAGEMEN	т			
ADJUST TIPS	END OF DAY	REPORTS			
REGISTER INFORMATION					
FRONT REGISTER #4 BATCH #10004					
CONFIRM ACTION					
Are you sure you want to close the register?					
NO		YES			
	T DRAWER	COUNT			
Z-REPO	DRT	PRINT			
\triangleleft	0				